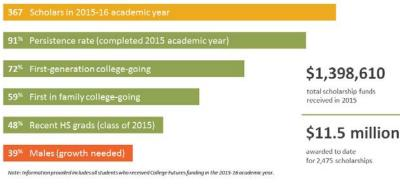


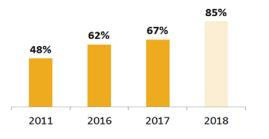
The Financial Path to College Completion:

Strategic Steps - Enhanced scholarship giving, augmented FAFSA aid capture, a local promise

Our Scholarship Students



FAFSA Completions



Heading toward the regional plan goal of 85%

Scholarships and Financial Aid

2015-16 academic year



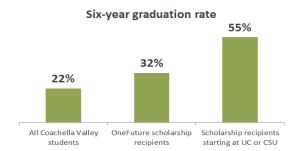


Those at public colleges receive 25% more in financial aid and 8% less in student loans!

SOURCE: 2013-14 Data. Receiving financiala id: total scholars 261 / receiving aid 255 – 98% (vs. 80% nationally). Scholar aid average 515,480 vs. national average 512,429 = up 25%. Scholar Ioans average 55,734 vs. national average 56,206 – down 8%

Six-Year Graduation Rates

Among those who graduated high school in 2009



OneFuture Scholars are 45% more likely to graduate in six years!

\$3.4 million more

financial aid available due to local FAFSA completion efforts