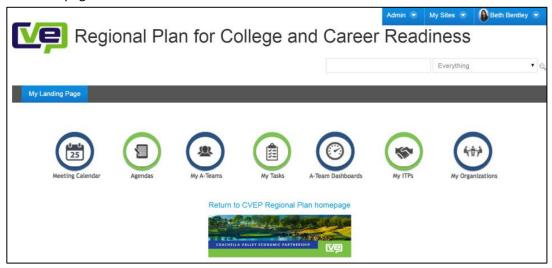


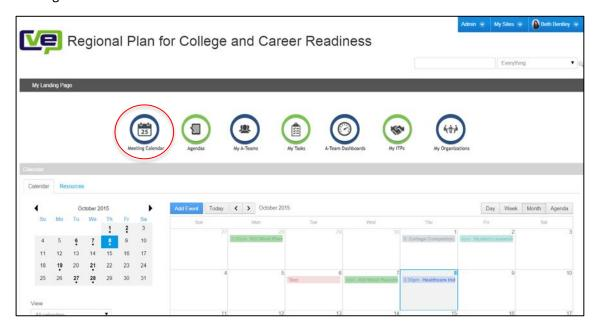
How to Navigate My Landing Page

Every Alignment registered user has a their own private landing page. You can access this page by signing into ComCo. Click on **Sign In** in the blue bar at top of screen using your email and password.

On the Landing Page, click on any of the navigation icons to be directed to the corresponding personalized pages.

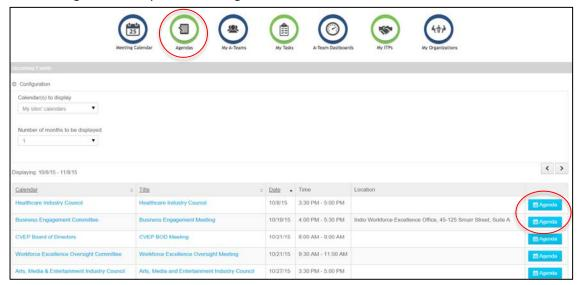


• Meeting Calendar will take you to a calendar that displays all of your team's upcoming meetings. Click on the event for more details.





• The **Agendas** page will list the upcoming meetings for your teams. Click the blue Agenda button to view the agenda for a specific meeting.



• The **My A-Teams** page will display all your A-Teams. Click on the team name to go to the A-Team page.

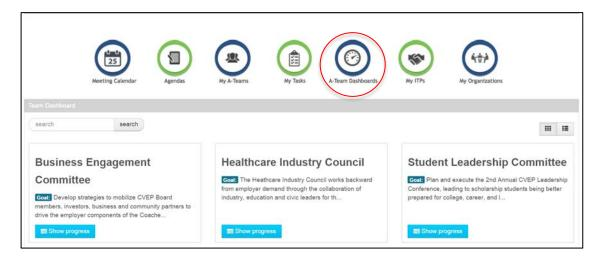




My Tasks will display all tasks that are assigned to you. Click on the Title of the task for more
details. The first icon on the right side will allow you to see notes from past meetings, the
middle icon will allow you to add notes, and the last icon allows you to edit a task.



• **Dashboard** will show progress towards tactics for all A-Teams.





 My ITPs page will list all the ITPs you have responded to. You can go back and view your ITP submissions at anytime.



• The **My Organizations** page lists the organization in which you are a member. You can edit your organizational profile from this page, if you are listed as the Organization Owner. To be added as the Organizational Owner, contact Beth Bentley at beth@cvep.com.



You can always return to your Landing Page by clicking on **My landing page** in the drop-down menu under your name.

